

## COMMUNITY IMPACT ASSESSIVIENT & RELIEF DURING COVID19

APRIL 2020 - AUGUST 2020\*

\*DATA PRESENTED TILL 15 AUGUST 2020



## THECRIS

The COVID-19 pandemic has not just impacted health but has had a deep rooted impact on the entire socio-economic fabric threating both lives and livelihoods across the world.



1 https://time.com/5880585/india-coronavirus-impact/

<sup>2</sup>https://www.mohfw.gov.in/

<sup>3</sup>The country's unemployment rate rose from 7 per cent - 27.11 per cent between March-May 2020 reported by Centre for Monitoring Indian Economy (CMIE)

What is being called as the worst humanitarian crisis since World War II has already impacted millions, led to a projected 5.2% contraction in global GDP in 2020 and will lead to the deepest global recession, loss of livelihoods and schooling, and fragmentation of global trade and supply linkages as per World Bank. In a developing country like India, with majority of the population in the unorganized sector without social security cover, COVID19 and lockdowns have pushed around 100 million below poverty line, 1 exacerbating hunger and starvation in addition to the health impact with 25,96,742 cases and 50,921 deaths.<sup>2</sup> The impact of the crisis is likely to deepen with a spike in country's unemployment rate,<sup>3</sup> loss of jobs



and the significant lowering of earnings. The International Labour Organisation (ILO), in a report, said the coronavirus shutdown in India could shatter incomes of potentially 400 million poor Indians.

Azad Foundation<sup>4</sup> which works with margnalised urban resource-poor women and their communities realized the need to intervene and support them as early as April 2020. To assess the multifaceted impact of the pandemic Azad Foundation supported by our community leaders, mobilisers and trainees, women chauffeurs including adolescent girls and men change agents reached out to vulnerable households through the following means.



<sup>4</sup>Azad Foundation's focus is on bringing Non-Traditional Livelihoods (NTL) to resource poor women, enabling them to earn a decent living and change their economic and social status through a rights based transformative training along with technical skills in professional driving and employment (facilitated through its employment partner Sakha).

\*\*Data till August 15th 2020.

\*\*\* Launched in technical partnership of Dhwani Rural Information Systems



CREATING A
LOCAL SUPPORT
NETWORK
CONNECTING,
VULNERABLE
HOUSEHOLDS TO
NETWORKS

i.e government and local CSO's since March 2020 (post lockdown)

Supported by 540 community members



## LAUNCHING A DIGITAL\*\*\*, MOBILE BASED APPLICATION FOR COMMUNITY NEED ASSESSMENT

to collect baseline information for targeted support onfood security, access to information on social security schemes, support to gender based violence survivors and information on COVID19 and access to sanitation and hygiene needs. This was launched in April 2020.



22221\*\*
COMMUNITY
NEED
ASSESSMENT
FORMS have
been filled across
Delhi, Jaipur and
Kolkata.



HELPLINES
LAUNCHED for
community to call
in case of specific
assistance and
support since May
2020.

**STATE LEVEL** 

803 calls were received on the helpline.\*\*\*

## AREAS COVERED

#### **DELHI 57 Clusters**



#### **6 Districts**

South North East

South East South East

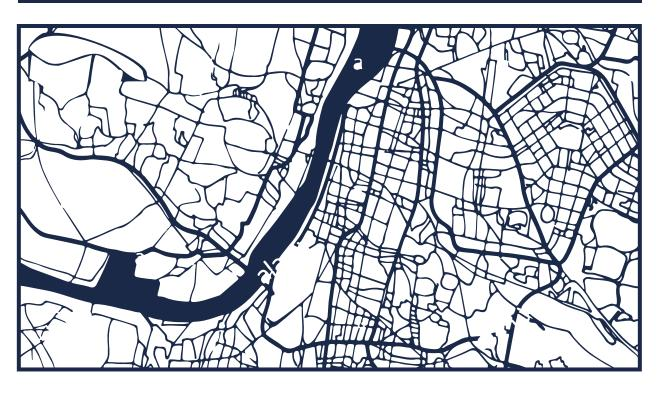
South West East

#### **JAIPUR** 22 Clusters



Dhawas Sodala Kartarpura Civil Lines Girdharipura Jhalana Bhrampuri Transport Nagar Durgapura Mahesh Nagar Malviya Nagar Hasanapura Johri Bazar Lal Kothi Sanganer Ramganj Jawahar Nagar Jagatpura Gujjar ki Thadi Ghatgate Someshwarpuri Surajpol

#### **KOLKATA** 23 Clusters



Tangra Garfa Anwar Shah Road Dhapa Chowbaga Bagmari Topsia Kasba Sapgachi Golf club Sohid Sriti Colony Bantala Chingrighata Dumdum Tollygunge Narayanpur Kakurgachi Sodpore Tiljala Manicktala Beleghata Narkeldanga Jadavpur



## COMMUNITY NEED ASSESSMENT DATA ON

## FOOD SECURITY



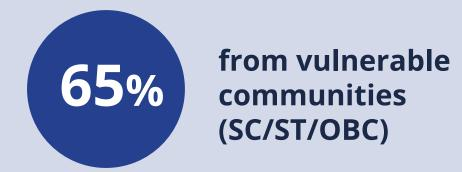








#### households surveyed







Delhi
10401

HOUSEHOLDS SURVEYED

Jaipur 6860

HOUSEHOLDS SURVEYED

Kolkata
4960

HOUSEHOLDS

**SURVEYED** 

67% from vulnerable communities (SC/ST/OBC)

22% from minority community

59% Households have monthly income less than INR 8000

83% from vulnerable communities (SC/ST/OBC)

5% from minority community and

70% Households have monthly income less than INR 8000

33% from vulnerable communities (SC/ST/OBC)

36% from minority community

80% Households have monthly income less than INR 8000



### households are food insecure

HOUSEHOLDS WHO SHARED FOOD AS THEIR IMMEDIATE NEED HAVING SUPPLY LESS THAN ONE WEEK





#### Delhi

4329

Households food insecure

#### Jaipur

4204

Households food insecure

#### Kolkata

2638

Households food insecure



### 58% households have ration card

#### Delhi

4713

Households have ration card

#### Jaipur

Households have ration card

#### Kolkata

3864

Households have ration card

### 1 1% households having a ration card were also food insecure

#### Delhi

384

Households with ration card were also food insecure

#### Jaipur

156

Households with ration card were also food insecure

#### **Kolkata**

Households with ration card were also food insecure

## REASONS FOR FOOD INSECURITY DESPITE HAVING RATION CARD

108 NARRATIVES FROM THE FIELD CONDUCTED BY AZAD INDICATE TOP 4 REASONS FOR SUCH INSECURITY

23%

of those who had ration card found it difficult to obtain ration as card did not have their name, no supply of ration at the ration shop or shop did not open, long lines at the ration shop and personal reasons like family fueds and domestic violence. 19%

received inadequate supply meaning they only got rice or wheat and no other item

6%

had Above Poverty Line (APL) card and were denied ration

6%

had card from another state or city due to which they could not avail the service in their current place of residence









Fragile Supply Chains led to rise in food prices eg vegetables by 24% and pulses by 8% MOSPI



CMIE data reported 10 Crore lost jobs and 80% Indians witnessing loss in earnings



The Global Hunger Index 2019 already ranks India 102nd among 117 countries

### NARRATIVES FROM THE FIELD

#### MONA

Jaipur

Mona lives with her family of 8 members. Her father works as a tailor in a factory and mother is a domestic helper. During the lockdown, through the ration card they were able to get only 5kg wheat for the month. The family of eight members with no income in this period was struggling to get essentials and the ration they got was not adequate.

**SOMA** *Kolkata* 

Soma is a widow who lives with her daughter and mother-in-law. She works as domestic help and is the only bread earner of the family.

She does not have a BPL ration card hence she has to purchase ration with a fairly high price.

#### **LAXMI** *Delhi*

Laxmi doesn't have access to ration card as her ration card has address of in-law's house and nowadays police are not allowing them to go the Wazirpur ration shop because of Lockdown at UP-Delhi border.



INTERVENTION ON FOOD SECURITY

Delhi

655

1166

Kolkata

Jaipur 998

Chennai

14

2833

**DIRECT OUTREACH BY AZAD** 

SUPPORTING VULNERABLE FAMILIES WITH A MONTH'S SUPPLY OF DRY GROCERY, SOAP, MASK AND MENSTRUAL HYGIENE PRODUCTS

237

Women With Wheels Trainees

25

Professional chauffeurs and their households

393

Community members

158

Women With Wheels Trainees

35

Parvaz Leaders and their households

914

Community members

59

Professional chauffeurs and their households

31

Women With Wheels Trainees

7

Professional chauffeurs and their households

777

Community members

167

Azad Kishori and their households

16

Men Leaders and their Households

14

Community members

Parvaz Feminist Leadership Program trains young women's as community leaders

Azad Kishori Program works with adolescent girls to build their life skills and awareness

Men for Gender Justice Program works with Young Men towards Gender Justice and alternative notions of masculinity.


7764 Households connected for food security through government and civil society initiatives

**48** Sakha Drivers were supported by Delhi Government













## COMMUNITY NEED ASSESSMENT DATA ON

## SOCIAL SECURITY



12

SCOOM SEHOLDS

did not have information on Social Security Schemes including the schemes or provisions for relief during the lockdown

Delhi

83%

Jaipur

97%

Kolkata

52%



PROFILE
OF THESE
HOUSEHOLDS

66%

from vulnerable communities (SC/ST/OBC)

17%

from minority community

58%

households have monthly income less than INR 8000

#### Delhi

51% from vulnerable communities (SC/ST/OBC)

16% from minority community

39% Households have monthly income less than INR 8000

#### Jaipur

84% from vulnerable communities (SC/ST/OBC)

4% from minority community


63% Households have monthly income less than INR 8000

#### Kolkata

15% from vulnerable communities (SC/ST/OBC)

22% from minority community

38% Households have monthly income less than INR 8000



## INTERVENTION ON SOCIAL SECURITY

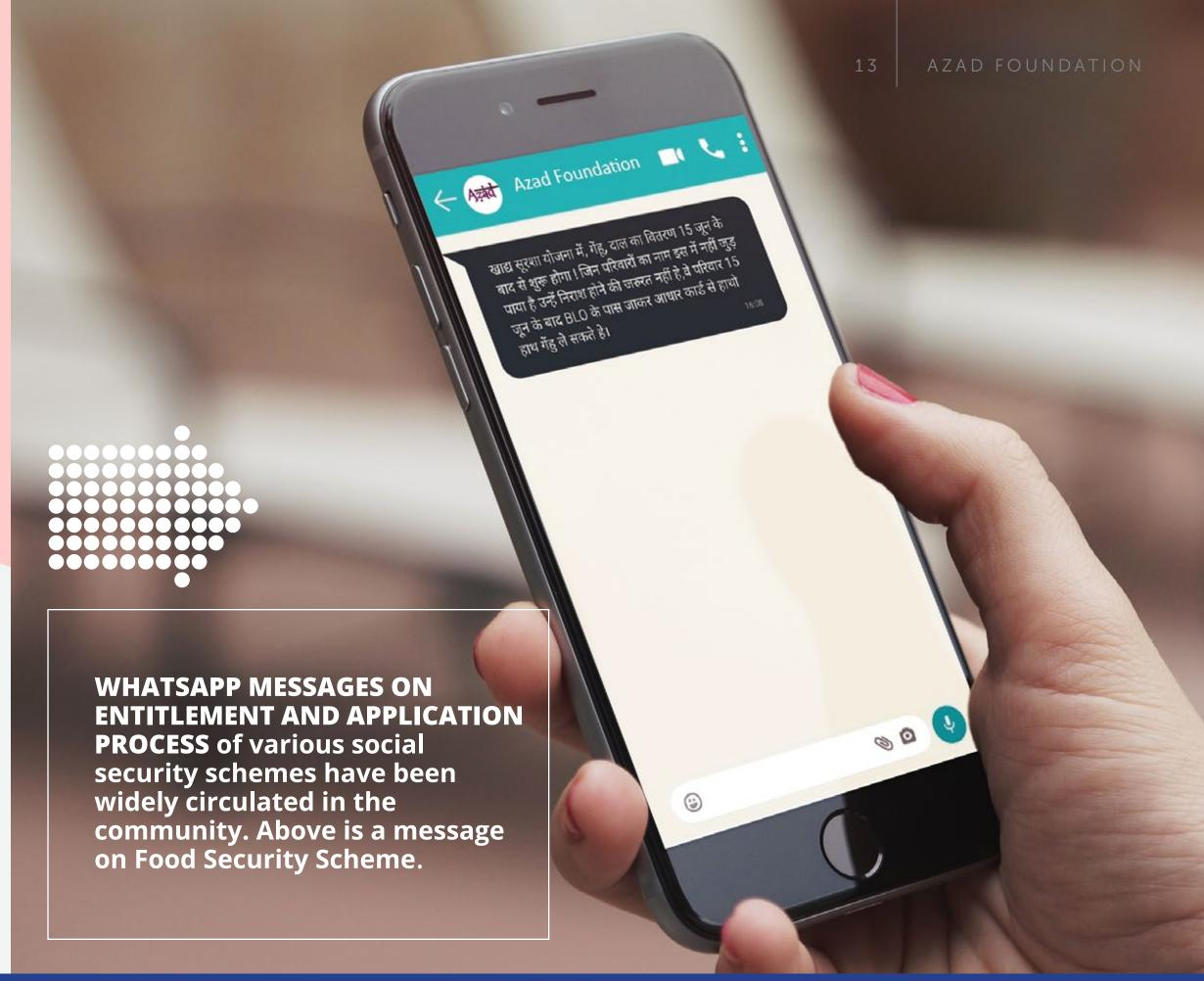
443

Households assisted to avail Social Security scheme including ration, pension, Jan Dhan among others.

950

Households informed on Social Security Schemes through mediums like helpline, booklets, leaflets, WhatsApp/ Text Messages





POINTS TO PONDER LACK OF ACCESS TO SOCIAL SECURITY



Transfer of INR 500 per month to all female owned JAN DHAN accounts was announced by Govt but 40% women have not been able to access it

https://www.indiaspend.com/40-of-jandhan-account-holders-could-not-access-govtscovid-19-relief-survey/ In formal employment over 70% workers do not have contracts, and 49% do not have any social security benefits.

Periodic Labour Force Survey (2017-18)



# COMMUNITY NEED ASSESSMENT DATA ON GENDER VIOLENCE





women reported facing VIOLENCE

71% faced violence from someone within the household

29%

faced violence from someone outside the household or in the community

DELHI

33

22 faced violence from someone within household

11 faced violence from someone outside household

JAIPUR

34

24 faced violencefrom someone within household

10 faced violence from someone outside household

**KOLKATA** 

**15** 

12 faced violence from someone within household

3 faced violence from someone outside household





reported facing other forms of DISCRIMINATION



161

INCREASED UNPAID CARE WORK




**45** 

INADEQUATE FOOD CONSUMPTION



14

RESTRICTIONS ON DECISION MAKING REGARDING THEIR OWN MOBILITY & EDUCATION





**56 WOMEN**HAVE BEEN PROVIDED

SUPPORT\*

9 connected to police/legal authority

2 connected to NGO providing services

28 provided counselling support

17 given information on helplines/police


Training of teams to sensitively collect information on GBV

Case format designed to monitor ongoing support given

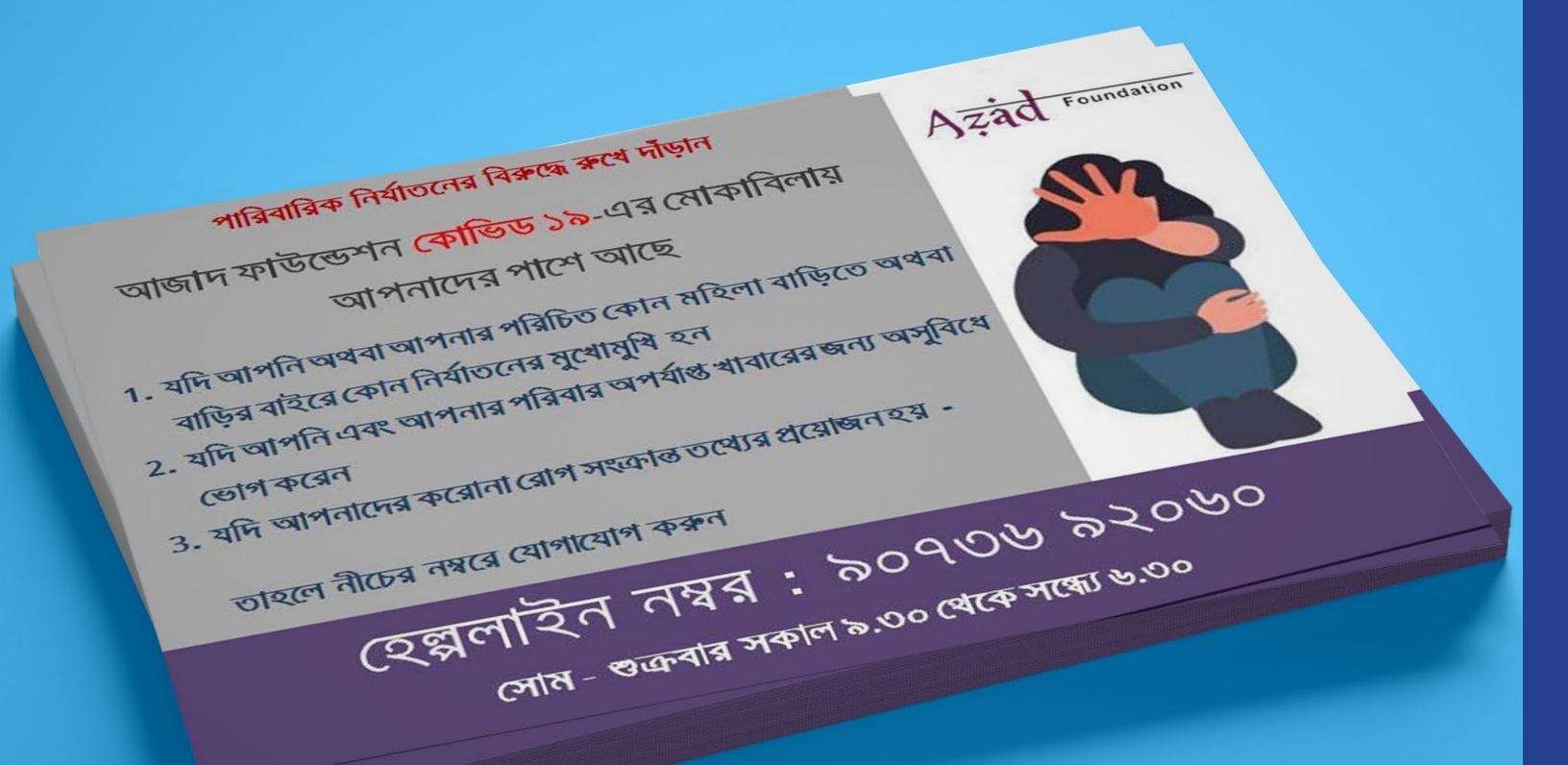
One point person allocated for dealing with support on GBV

\*We continue to reach out and provide support





A poster to raise awareness on Gender Based Violence with information on helpline numbers developed in Kolkata for dissemination in the community



#### POINTS TO PONDER

SETBACKS
TO WOMEN
DURING
COVID19

Indian women perform **9.6 times more unpaid care work** than
men, three times higher than
global average. The pandemic
has intensified the burden.

ILO



Domestic violence cases have gone up three fold during the pandemic. But there are lack of safe spaces for survivors as shelter homes in India are not admitting survivors for fear of spread of COVID19.









# ASSESSMENT DATA ON HEALTH & SANITARY NEEDS



DURING COVID 19

OF **9143**SURVEYED
HOUSEHOLDS
DID NOT HAVE
ACCESS TO
EITHER MASK OR

Delhi 3647

Jaipur 3342

Kolkata 2154



SANITIZER





Azad teams and communities engaged in mask production and distribution





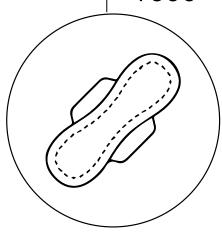
HOUSEHOLDS
HAVE BEEN
PROVIDED
WITH
SANITIZERS,
SOAP AND
HYGIENE
KITS

4540
GIRLS HAVE BEEN
PROVIDED WITH
SANITARY NAPKINS

Delhi 2000

Jaipur 1540


Kolkata 1600



11

SETTLEMENTS COORDINATED
AND
SUPPORTED
MUNICIPAL
CORPORATION
IN JAIPUR TO
CONDUCT
REGULAR
SANITIZATION


**ACTIVITIES** 







More than **132 lakh face masks** have been produced by members of SHGs under Ministry of Rural Development's National Rural Livelihood Mission (NRLM)



However India still faces an acute shortage of masks even for its health professionals



COMMUNITY MESSAGE DEVELOPED BY AZAD TEAM FOR INFORMATION ON COVID PREVENTION AND CARE

# AZAD'S CORONA WARRIORS



















We will continue our relief efforts based on the community need assessment till the end of this year and beyond as per requirement. However, none of this would have been possible without the dedication of our team especially our community level trainees, chauffeurs, Parvaz leaders, adolescent girls and young men. We salute their selfless efforts to reach out and support others when they were themselves facing uncertain times and food insecurity.

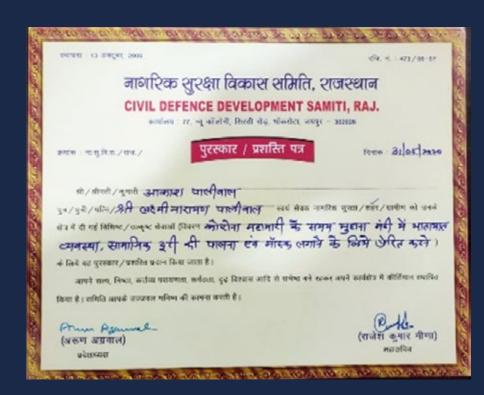
Some of them have receved accolades but as Azad we salute the spirit of all our community teams.

ASHUTOSH, MADHU BALA, SWEETY - Community Mobilisers, New Delhi - were awarded Corona Warriors by Headlines India Today for their selfless community work during the pandemic











AKASH PALIWAL, Community Mobiliser, Rajasthan has received awards and recognition from eight organizations including Civil Defence Development Samiti Rajasthan, Global Human Rights Protection Council and Shakti Film Productions for his community service during COVID 19





SHUCHI KHURANA, Programme Officer, Azad Jaipur was awarded "Corona Yoddha Samman Patra" by Angels Smile Trust, Jaipur in recognition of her community work

HEMLATA, Mobilizer in South Delhi received recognition as a Corona Warrior from Ministry of Information and Broadcast. GoI and Authentic Foundation



We are thankful to all our institutional and individual donors who have contributed to help us continue with our relief work and reallocate funds towards the same.

#### WITH GRATITUDE



















#### **@copyright Azad Foundation**

PRODUCED BY

Research Advocacy and Communications Team, Azad Foundation

**DESIGNED BY** 

The Other Design Studio